TEAM MANAGERS' & DRIVERS' BRIEFING







ZANDVOORT FEEDBACK



- Incidents leave sufficient space, respect
- Full Course Yellow
- Safety Car restart, lapped cars
- In-car camera cards
- Chequered flag
- Team Manager feedback?





ROUND 5 – SPA



CIRCUIT DE SPA FRANCORCHAMPS



Steve Burns, Race Director

Tel. +44 7701 004694

E-mail. <u>sj.burns@hotmail.co.uk</u>

Official notice board: <u>https://european.gt4series.com/noticeboard?meeting_id=4</u>

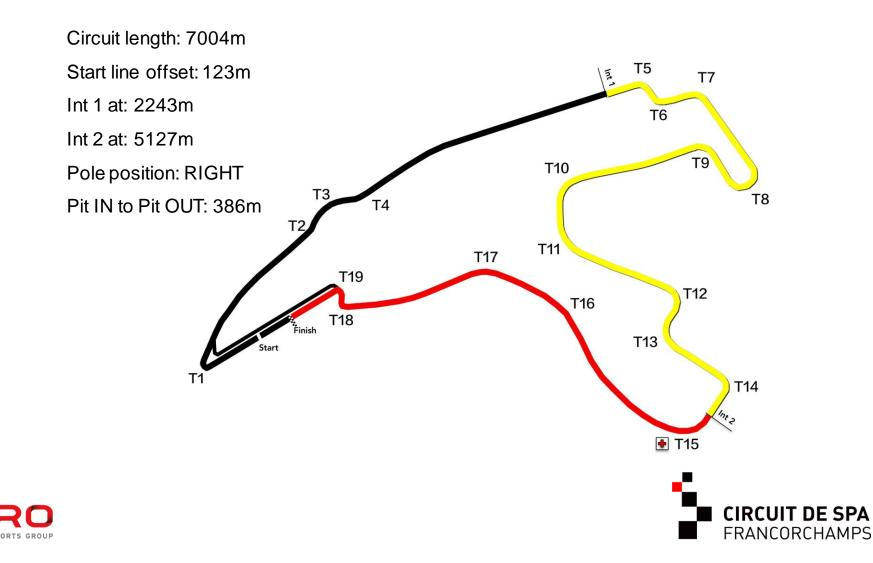
GT4 Team Messaging App - Please only use "Team Manager" during sessions, personal messages will not be monitored during sessions.

Race Control Team Radio frequency: RC Channel 7 - 468.1875 which should be monitored from 15 mins prior to each session and until the end of Parc-Ferme. Radio check prior to first session each day, reply "OK" to "Team Manager"



CIRCUIT MAIN DATA





TRACK ACCESS

All sessions will begin directly from the Pre-Grid. Cars will join the circuit at Turn 4 via the Endurance Pitlane Exit







RETURN TO PADDOCK



Exit to the Paddock is via the Endurance Pitlane.

After Free Practice & Qualifying cars will enter the Endurance Pitlane immediately after Turn 1 – **EXTREME CAUTION!!** after the Chequered Flag

After the Races cars will complete a full slowing down lap and enter the F1 Pitlane at Turn 19.









PARC FERME



FRANCORCHAMPS

- Parc Ferme will take place within the Paddock / Awnings unless selected by the Technical Delegate for inspection, which will take place in the Endurance Pitlane Technical Box
- Cars must remain under Parc Ferme conditions until released by The Stewards via the Messenging App
- Drivers required for post-race presentation will be stopped in front of F1 Pit Box 1/2. Teams to immediately remove cars to Paddock via the Endurance Pitlane under Parc Ferme conditions.



GENERAL INFORMATION

• Cars to Pre-Grid no later than 25 minutes prior to each session.




- Sessions will commence directly from the Pre-Grid via Endurance Pitlane Exit.
- Tyres and equipment to the Pitlane / Grid before cars are released
- Maximum of 3 team personnel + drivers on the Grid
- Cars must park parallel for pit stops. Engine must be switched off during pit stops. Cars at 45 ° (nose to pit exit) between Q1 & Q2 and during Red Flags.
- Cars may only move into the Fast Lane once the pit exit is Green
- Nobody in front of the car or standing behind panels use lollipops from the working lane only
- Only the Car Controller and replacing driver are allowed in the working lane before the car stops.
- Refuelling is not permitted in the Pitlane and during any session
- Incidents involving different categories, the higher category driver will be deemed to be at fault unless evidence clearly shows the contrary
- Flashing head lights Max 3 times between two corners





PIT LANE















1X CAR CONTROLLER



3X MECHANICS



1X DRIVER HELPER











Pit window between 25 minutes and 34 minutes 59.99 seconds Spa Pitlane delta time = 27 seconds

Minimum driver change time = Pitlane delta + 65 seconds = 92 seconds Tyre change (x4) only if authorised = Pitlane delta + 95 seconds = 122 seconds 1 second tolerance which may be used once during the event Please notify Race Control via the Messaging App if using the tolerance

Minimum speed in the pit lane

Cars are to leave when ready to race.

Respect the pit lane speed limit, 50 Km/Hr. NO slowing or stopping

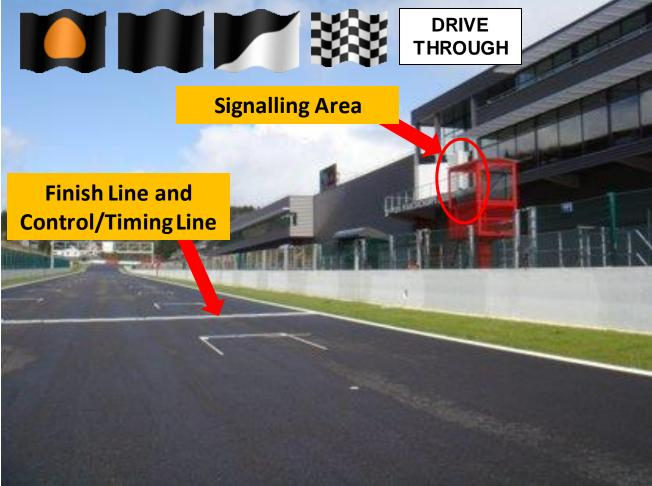




SIGNALLING AREA & CONTROL LINE

Startline 123m beyond Control Line









PIT ENTRY

Please keep right after Turn 18 if entering the Pitlane










PIT ENTRY SPEED LIMIT LINE









PIT LANE Stop parellel, never nose in – Caution!









PIT EXIT LIGHTS









PIT EXIT









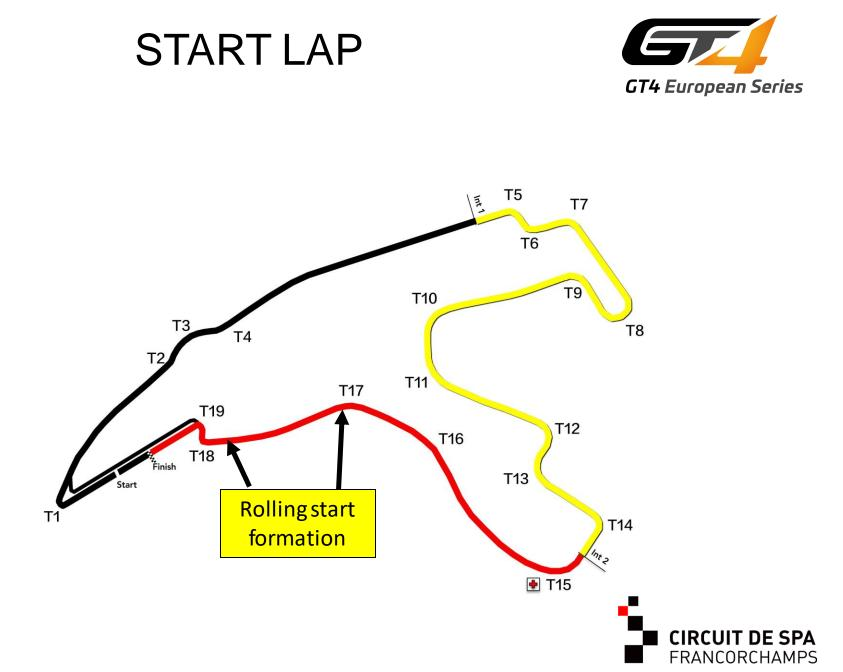













SRO MOTORSPORTS GROUP





Start Line up

Leading Car will slow down to 50 Km/Hr at pit entry Leader increase his speed up to 110 Km/Hr







ABORTED START ADDITIONAL FORMATION LAP









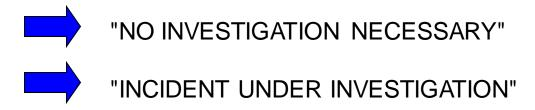
DRIVER ETIQUETTE



Please RESPECT the International Sporting Code and your fellow Competitors

Be AWARE at all times – flag signals – other cars – mirrors

Incidents during a session: "NOTED" message on timing screen



Incidents involving different categories, the higher category driver will be deemed to be at fault unless evidence clearly shows the contrary


Flashing head lights maximum 3 times between two corners





INCIDENTS





One waved Yellow flag:


- Moderate speed
- Caution some danger
- NO OVERTAKING

Two waved Yellow flags:

- Dangerous incident has occurred
- Reduce speed, be prepared to stop
- NO OVERTAKING









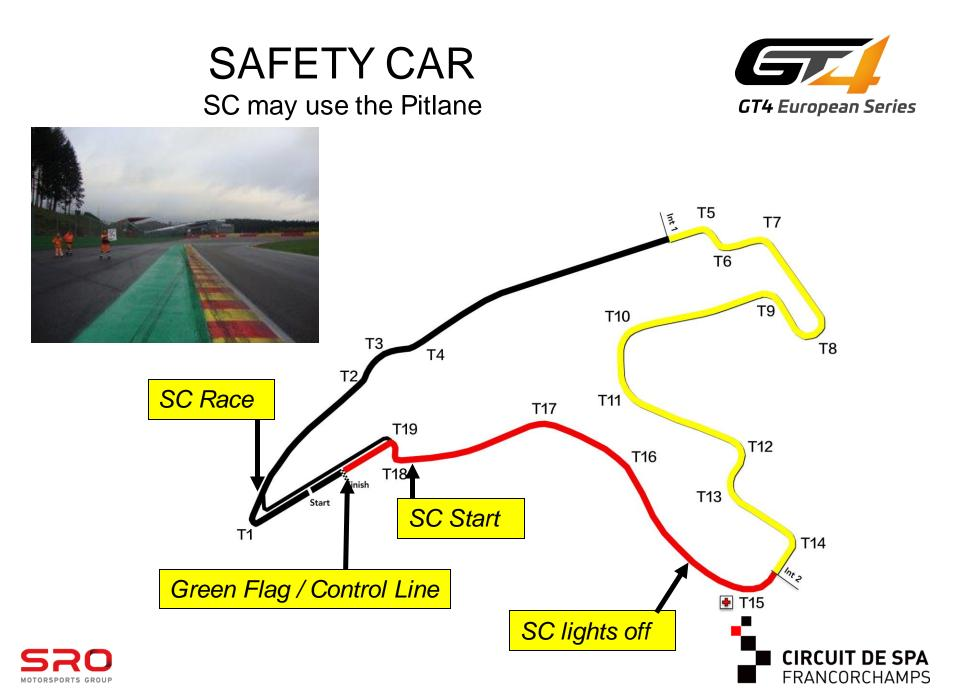




- Speed 80 Km/Hr NO weaving (Zig Zag)
- Countdown 20 seconds
 - At 10 sec FCY boards
 - At 0 sec yellow flags & all cars at 80 Km/Hr
 - RESTART on short notice 5, 4, 3, 2, 1 GREEN
- FCY normally precedes SC except during the 1st three laps
- SC gets the leader during the FCY











Slow down to 80 Km/Hr - NO overtaking go to pit lane, the clock will NOT stop except during Qualifying

During the race:

- Line up at the red line or follow the SC
- Parc Ferme conditions
- Officials ONLY on the grid unless authorised
- Restart behind SC

If you enter the pits after the red flag: restart one lap later



RED FLAG LINE











All cars must return to the Pit lane

Parc Ferme conditions

Driver change permitted if not already carried out

Cars will be called to Pit Exit in the order of the last full lap before the opening of the Pit Window

Race will restart behind the SC





TURN 5 ESCAPE ROAD Rejoin at Turn 7














TRACK LIMIT – TURN 3/4 Car must remain in contact with the kerb









Car must remain in contact with the green



















Have a good race!



