





POWERED BY



TEAM MANAGER & DRIVER BRIEFING BARCELONA 2023











OFFICIAL TIMEKEEPER







RACE DIRECTOR RADIO

- Race Control frequency : <u>Race Control 7: 468.1875</u>
- TEST 10 to 15 minutes before each session
- First session of the day answer "ok" + car # on the team messaging
- For a test or an issue contact the Pit Lane manager



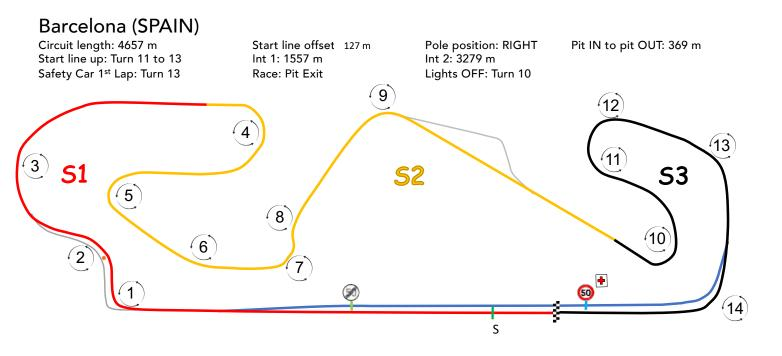




















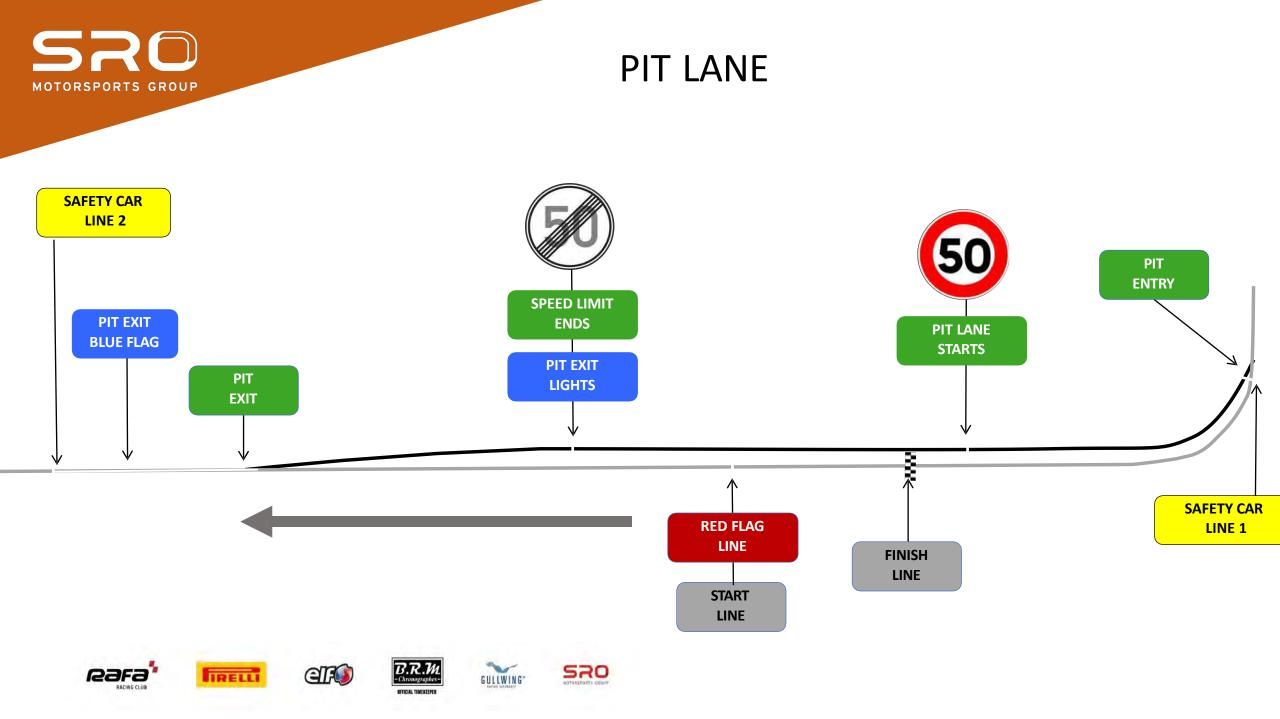















CONTROL & SC LINE SIGNALLING AREA




OFFICIAL TIMEKEEPED





START AND RED FLAG LINE





PIT ENTRY





PIT ENTRY

DO NOT TOUCH THE GREEN

Hell Caller How we also ?

Contract Barrie & House and the







B.R.M.

OFFICIAL TIMEKEEPER







SPEED LIMIT STARTS







PIT LANE

ROM

All Providence States of States of

WORKING LANE









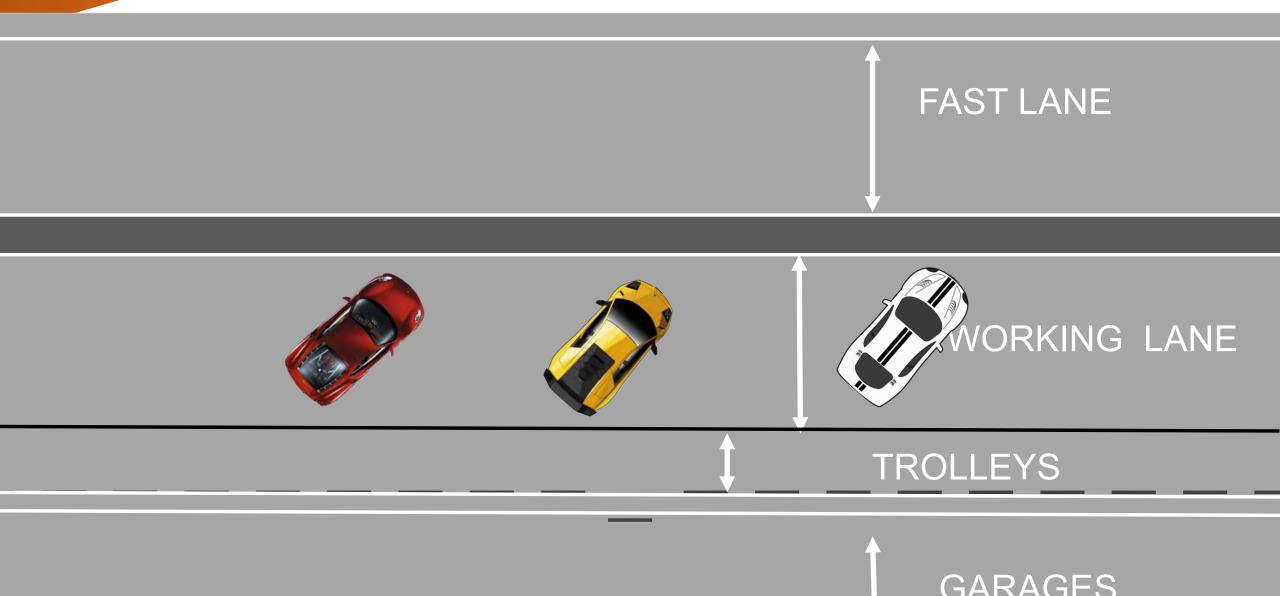








START OF SESSION AND STOP – 45°

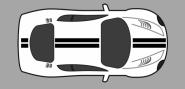




PIT STOP TRAINING & RACES









PIT EXIT






PIT EXIT WHITE LINE

KEEP RIGHT



PIT EXIT WHITE LINE





TE War

PIT EXIT WHITE LINE









OFFICIAL TIMEKEEPER







MANDATORY PIT STOP MINIMUM TIME

- *Pit window between 25 minutes and 34 minutes 59.99 seconds*
- Pit In to Pit Out time = 26 seconds
- *Minimum driver change time = Pitlane delta (in and out) + 50 seconds =*
- · 76 seconds
- Tyre change (x4) Dry to Wet (or vice versa) : 2mn + 26s = **146s**
- 1 second tolerance which may be used once during the event (ask for in the first race automatic in the second)
- Don't forget to change the ID transponder in the pit lane.
- Cars are to leave when ready to race.
- Respect the pit lane speed limit, 50 Km/Hr. NO slowing or stoping









Rafa

RACING CLUB

START

GULLWING"

SRO

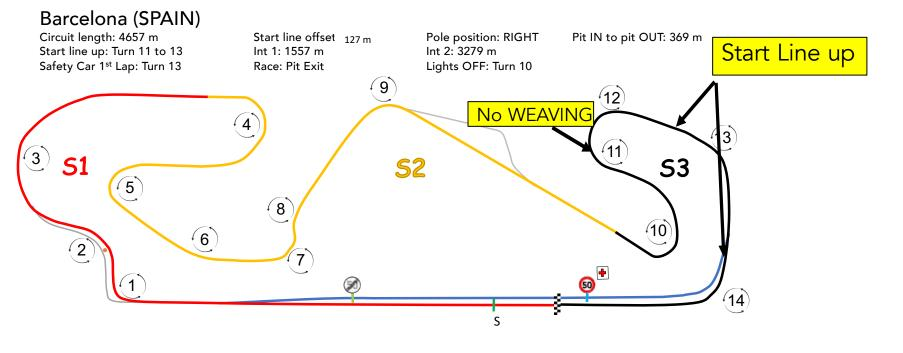
B.R.W.

OFFICIAL TIMEKEEPER

af)

IRELLI
















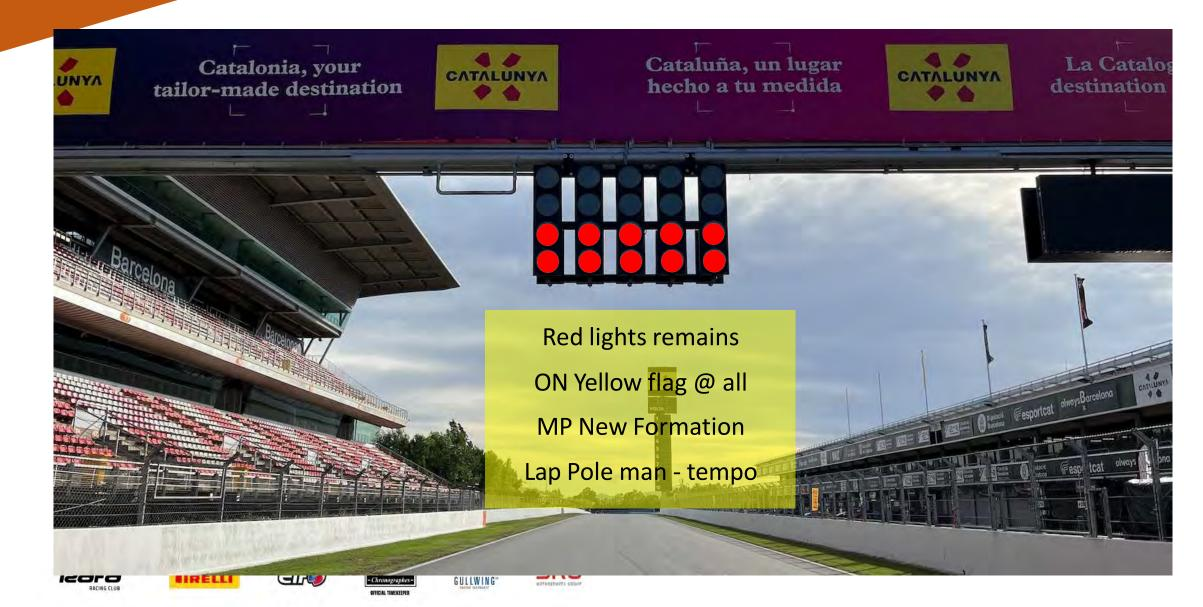








SRO MOTORSPORTS GROUP





FULL COURSE YELLOW




- Light panels FULL COURSE YELLOW
- Speed 80 Km/Hr NO weaving (Zig Zag)
- FCY followed by SC except during the three 1st laps where it will directly SC
- SC gets the leader during the FCY
- Countdown 20 seconds flashing LIGHTS PANEL FCY
 - At 10 sec FCY boards No overtaking

FULL COURSE YELLOW



At 0 sec yellow flags, Flashing FCY Light panels & all cars at 80 Km/Hr
RESTART on short notice 5, 4, 3, 2, 1 – GREEN





SAFETY CAR

- The SC will come on track during the FCY without lights or directly with lights on.
- SC gets the leader. If necessary it will overtake cars.
- "SC procedure"



- the SC will turn on its lights, all marshal posts will swap the FCY boards to SC
- All cars, in single file, must increase their speed to catch up the group
- End of procedure: "SC in this lap"
- "SC lights off" all signalling removed
 - "Green" -- no overtaking prior to pass the line





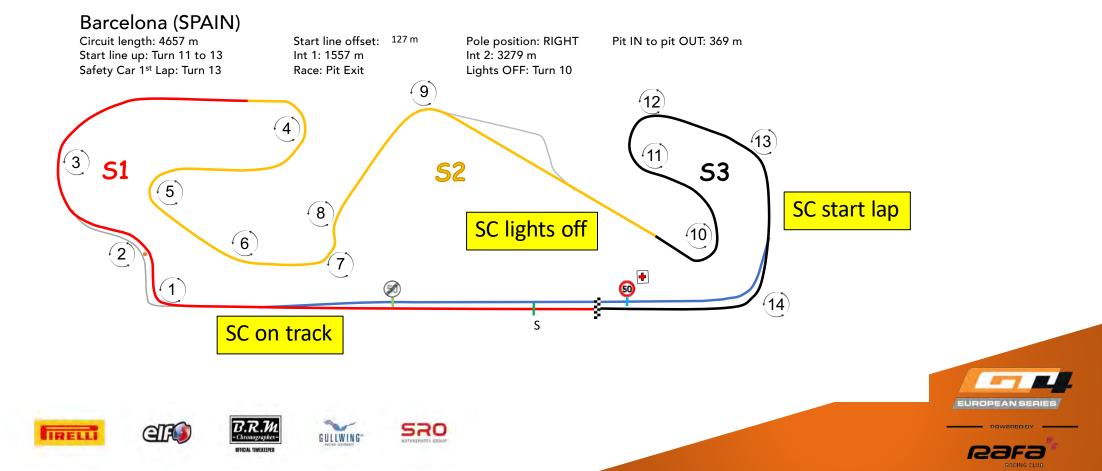




Rafa

SAFETY CAR







PIT EXIT LIGHTS DURING SC

Pit exit light remain **GREEN**

When the SC will pass, the pit exit light will turn



When last car in the group behind SC passes pit exit, the light wind GREEN again.





RED FLAG PROCEDURE

Slow down to 80 Km/Hr - NO overtaking – drive to pit lane to your pit

Free practice & Pre Qualifying : Clock will not stop

Qualifying: Clock will stop - lap time cancelled

Race outside pit window: Clock will stop - line up red line

Order as when the red flag was declared

Parc-Fermé conditions - on the grid: teams and officials ONLY Restart behind SC

If you enter the pits after the red flag: restart one lap later









PIT WINDOW - RED FLAG PROCEDURE

During the pit window:

- Cars back to the pit Parc-Fermé conditions
- pit stop permitted, when done or if already done before RF: parc-fermé
- Marshals will call the cars to line up in the order at the line of the last full lap before the opening of the pit window









- At ALL TIMES: displayed to a driver leaving the pits if traffic is approaching on the track. (INFORMATION)
- During PRACTICE: a faster car is close behind you and is about to overtake you.(INFORMATION)
- During the RACE: shown to a car about to be lapped, the driver concerned must allow the following car to pass at the earliest opportunity. (ORDER -CAN BE PENALISED)







TRACK LIMITS















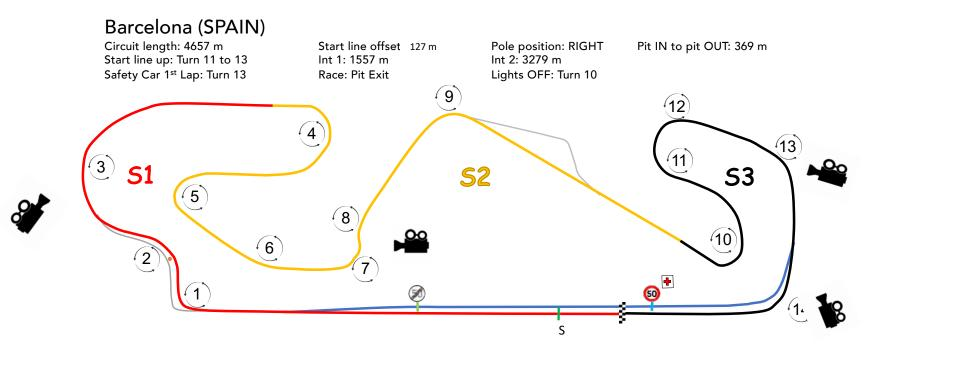




Rafa

TRACK LIMITS camera





SRO

-

GULLWING"

B.R.

Chronographes

af)

IRELLI







TRACK LIMITS PENALTIES

- 1. FP: drivers will be warned and stopped, if necessary, lap times can be deleted.
- 2. Pre-Qualifying and Qualifying: lap time of the driver deleted.
- 3. Race: 1st time warning on the timing monitors,
 2nd time warning on the timing monitors.
 3rd time warning on the timing monitors.
 4th time warning flag by monitors and radio.
 5th time final warning on the radio, At the
 6th time the stewards can impose a time penalty.





















BLOCKING

During Q :

If you are slow don't drive on the racing line.

Otherwise, you will be reported to the stewards









PARC FERME

- After Pre-Qualifying (FP2), Qualifying, & Races. Individual cars may also be selected for fuel testing after FP1 and/or FP2
- Parc-Fermé will take place in your Awning unless selected by the Technical Delegate for inspection
- Parc ferme will be open by The Stewards via the Messaging App
- SD cards must be deposited in the GT4 Scrutineering Area within 10-minutes of the end of every session

















HAVE A GOOD WEEKEND AND A GREAT RACE!











OFFICIAL TIMEKEEPER

