













PAUL RICARD FEEDBACK



- Full Course Yellow procedure
- Driving Standards
- Podium Parc-Fermé essential personnel only
- Team Manager feedback?





ROUND 3 – MISANO





Steve Burns, Race Director

Tel. +44 7701 004694

E-mail. steve.burns@sro-motorsports.com

COMMUNICATION / EVENT INFORMATION

Website: https://european.gt4series.com/

Team area login: Username: TeamGT4ES Password: Season2022

Digital notice board: https://european.gt4series.com/noticeboard?meeting_id=37

Team representative email address should be lodged with Marnie Neutard





TEAM MESSAGING APP



https://app.gt4series.com/launch.html

GT4 Team Messaging App - Please only use "Sporting" during sessions, personal messages will not be monitored during sessions.

Incident Report Form and Request Form templates are available in the Team area of the website.

NCIDENT REPORT o be handed by the entrant to the race director and/or the sporting director at the latest 30 minutes after the					REQUEST FORM	
equered flag. This report is no	t an official protest but purely informatio volving your team cars. You can take a pi	n for the race di	ector. This report	Date:		
ent:	Your Car number:	Team:		Event:		
iver:	Time of the incident:	Lap:	Tum:	Team:		
her car(s) involved:	Time of the incident.	Lane.	11111	Race Number:		
	APPL APPL			Name:		
SSION (Please circle as appro ne Practice Q1 Q2	Race 1 Race 2			Concerns :	Briefing Free practice Qualifying	
Overtaking: during SC	tel: - FCY – procedure, under Yellow zon	ie.			Race	
Not at 80 Km / Hr dur				Request:		
Contact with car						
Contact with car	pushed to pass – forced off track					
☐ Blocked during Pit sto	p by car					
Car slowing down	n in the fast lane before pit exit speed	d limit line				
☐ Blocking during qualif						
Changed direction mo	ore than once			Time:	Signature :	
D Other,				Time :	Signature .	
Description of the incident:				Race director's commer	its:	
EVIDENCE (Please circle as appropriate):				Sent to the stewards at:		
Seen on Live TV We have Onboard Footage We have pit gantry footage						
Time: Signature:				This report can only be Ge rapport ne peut être uti	used for requests involving your team cars lisé que pour une demande impliquant une voiture de votre to	nam







INCIDENTS



Incidents during a session: "NOTED" message on timing screen

Incidents will be referred to The Stewards for review, who will determine whether an investigation is necessary (GT4ES Sporting Regulation Article 16.1)



"NO INVESTIGATION NECESSARY"



"INCIDENT UNDER INVESTIGATION"

The Stewards may summon Team Representatives and Drivers via the Team Representative email address and via the Team Messaging App. Please acknowledge receipt of all Stewards communications.

Only correctly completed Incident Forms relating to incidents directly affecting your car will be considered.





TEAM RADIO



Race Control Team Radio frequency:

RC Channel 7 - 468.1875

Please monitor from 15 mins prior to each session and until the end of Parc-Fermé.

Radio check prior to first GT4 session each day, reply "OK" to "Sporting" on the Messaging App







IN-CAR MARSHALLING SYSTEM





(Yellow flashing) - FCY NOW - 80 Km / Hr



SAFETY CAR



RED Flag "FLASHING"



GREEN Flag - On for 10 Seconds







Yellow Flag in Sector x





SEAN EDWARDS TEST





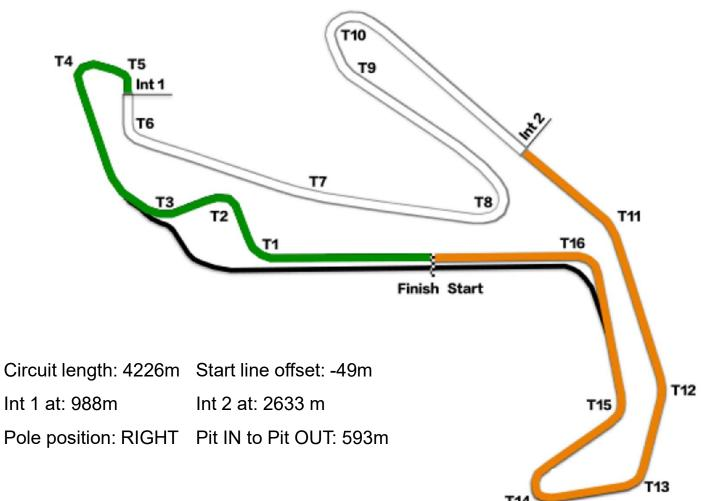
Mandatory for all drivers at the beginning of the season or during for the new drivers





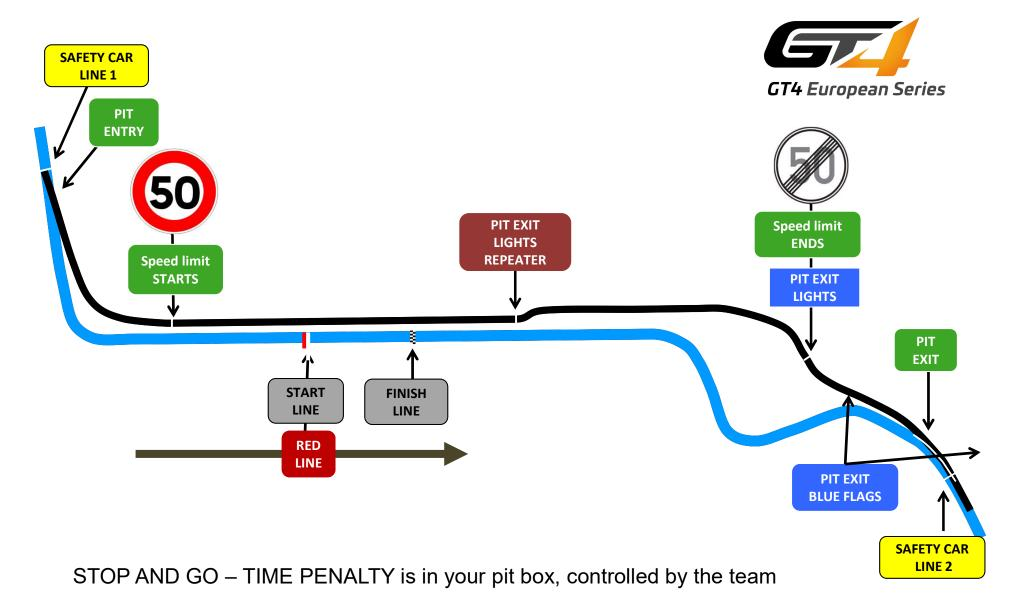
CIRCUIT MAIN DATA











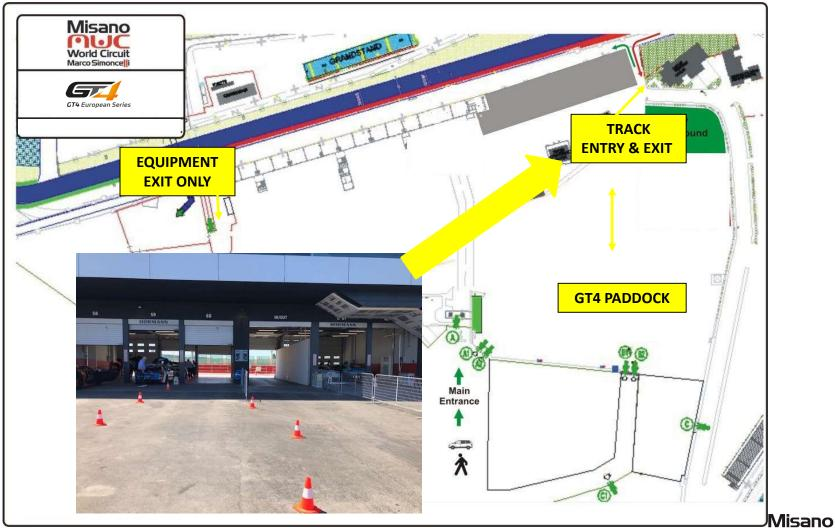




TRACK ACCESS



World Circuit Marco Simonce





END OF SESSION









GENERAL INFORMATION



- Cars to Pre-Grid no later than 25 minutes prior to each session
- Cars should be positioned at 45° in the Pitlane (nose to pit exit) prior to every session and during any Red Flag period and may only move into the Fast Lane once the FAST LANE OPEN signal is given or the pit exit is Green.
- Cars must park parallel for short pit stops and at 45° for longer work. Engine must be switched off during pit stops.
- Nobody in front of the car or standing behind panels use lollipops from the working lane only
- Only the Car Controller and replacing driver are allowed in the working lane before the car stops.
- Refuelling is not permitted in the Pitlane and during any session
- Remember Transponder Driver ID switch





PARC FERME



- After Pre-Qualifying (FP2), Qualifying, & Races for all cars. Individual cars may also be selected for fuel testing after FP1 and/or FP2
- Parc-Fermé will take place within the Paddock / Awnings unless selected by the Technical Delegate for inspection
- Cars must remain under Parc-Fermé conditions until released by The Stewards via the Messaging App
- Incident Camera SD cards must be deposited in the GT4 Scrutineering Area within 10-minutes of the end of every session (GT4ES Sporting Regulation Article 19.2)





PIT LANE









ARMBANDS





1X CAR CONTROLLER



3X MECHANICS



1X DRIVER HELPER



INDUSTRY





MANDATORY PIT STOP MINIMUM TIME



Pit window between 25 minutes and 34 minutes 59.99 seconds

Misano Pitlane delta time = 42 seconds

Minimum driver change time = Pitlane delta + 50 seconds = 92 seconds

Tyre change (x4) only if authorised = 180 seconds

1 second tolerance which may be used once during the event

Please notify Race Control via the Messaging App if using the tolerance

Min speed in the pit lane

Cars are to leave when ready to race.

Respect the pit lane speed limit, 50 Km/Hr. NO slowing or stopping



































ROUND 3 – MISANO





Steve Burns, Race Director

Tel. +44 7701 004694

E-mail. steve.burns@sro-motorsports.com

COMMUNICATION / EVENT INFORMATION

Website: https://european.gt4series.com/

Team area login: Username: TeamGT4ES Password: Season2022

Digital notice board: https://european.gt4series.com/noticeboard?meeting_id=37

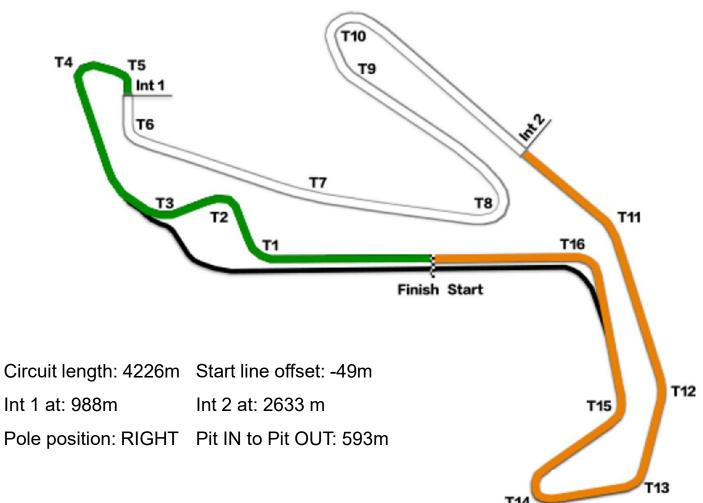
Team representative email address should be lodged with Marnie Neutard






CIRCUIT MAIN DATA















PIT LANE

GT4 European Series

Stop parallel, never nose in. Caution! GT4 EUROPE No queueing at Pit Exit unless 'FAST LANE OPEN'







PIT EXIT LIGHT REPEATER

Information only









PIT EXIT SPEED LIMIT LINE









BLUE FLAG AT PIT EXIT









BLUE FLAG AT TURN 3









PIT EXIT LINE










SIGNALLING AREA Adjacent to Startline







CONTROL AND FINISH LINE




49m after the Startline







START LINE & RED FLAG LINE







PIT ENTRY









PIT ENTRY SPEED LIMIT LINE









END OF SESSION



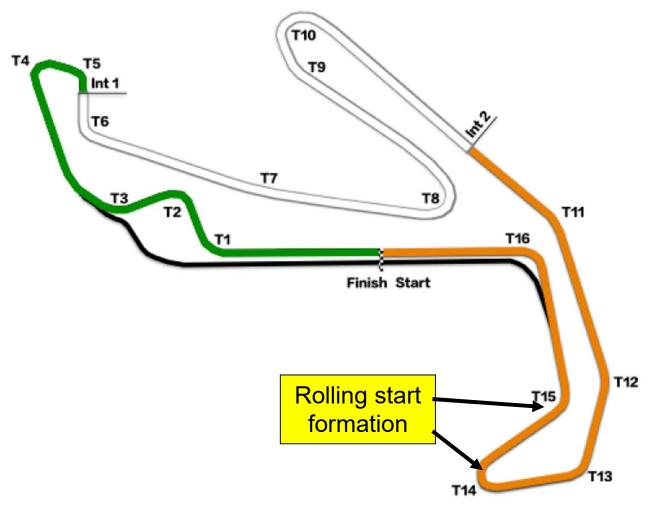






START LAP











ROLLING START LINE UP





ROLLING START










START









START









ABORTED START ADDITIONAL FORMATION LAP









DRIVER ETIQUETTE



Please RESPECT the Sporting Code and your fellow Competitor

Be AWARE at all times – flag signals – other cars – mirrors

Incidents involving different categories, the higher category driver will be deemed to be at fault unless evidence clearly shows the contrary


Flashing head lights maximum 3 times between two corners





INCIDENTS





One waved Yellow flag:


- Moderate speed
- Caution some danger
- NO OVERTAKING

Two waved Yellow flags:

- Dangerous incident has occurred
- Reduce speed, be prepared to stop
- NO OVERTAKING













- Speed 80 Km/Hr NO weaving (Zig Zag)
- Countdown 20 seconds
 - At 10 sec FCY boards, cease racing, slow down, no overtaking
 - At 0 sec yellow flags & all cars at 80 Km/Hr
 - RESTART on short notice 5, 4, 3, 2, 1 GREEN
- FCY normally precedes SC except during the 1st three laps
- SC gets the leader during the FCY

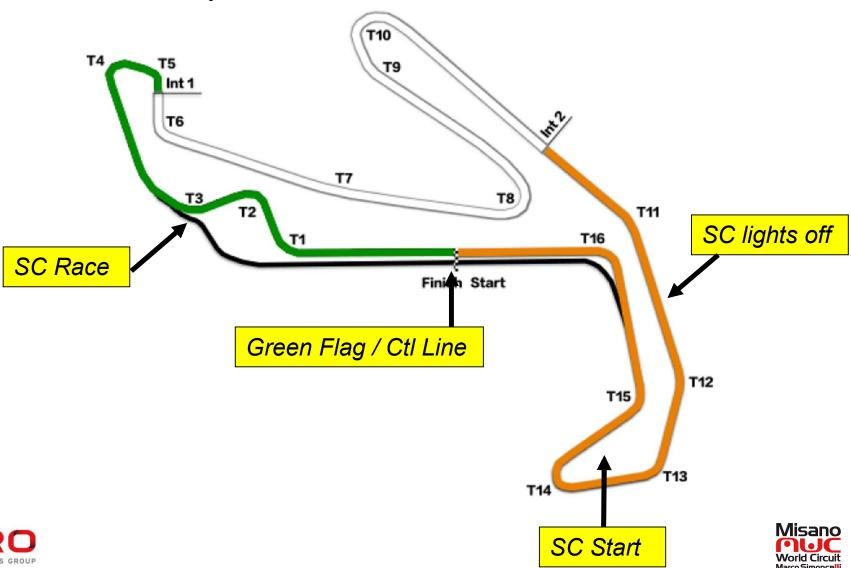




SAFETY CAR

SC may use the Pitlane







IN-CAR MARSHALLING SYSTEM





(Yellow flashing) - FCY NOW - 80 Km / Hr



SAFETY CAR



RED Flag "FLASHING"



GREEN Flag - On for 10 Seconds







Yellow Flag in Sector x









Slow down to 80 Km/Hr - NO overtaking go to pit lane, the clock will NOT stop except during Qualifying

During the race:

- Line up at the red line or follow the SC
- Parc Ferme conditions
- Officials ONLY on the grid unless authorised
- Restart behind SC


If you enter the pits after the red flag: restart one lap later





RED FLAG LINE













All cars must return to the Pit lane

Parc Ferme conditions

Driver change permitted if not already carried out

Cars will be called to Pit Exit in the order of the last full lap before the opening of the Pit Window

Race will restart behind the SC





TURN 1 ESCAPE ROAD & TURN 2 APEX









TURN 1 ESCAPE – ROUTE TO REJOIN










TRACK LIMITS



Appendix L - Cars will be reported when wheel(s) are beyond the green painted area








TRACK LIMITS – T6 & T16



Cars will be reported when wheel(s) are beyond the red/white kerbs





Turn 6 Turn 16





MARSHALS

Respect and Thanks





















